

# **SPECIFICATION**

Part No.	:	GP.1575.18.2.A.02
Specification No	:	DA1574S
Product Name	:	2mm thick GPS Patch Antenna, 1575MHz
Features	:	18mm*18mm*2mm Halogen Free ROHS Compliant



#### **REVISION STATUS**

:

Version	Date	Page	Revision Description	Prepared	Approved
01	Mar 31 2010	All	New format	TW Product Centre	Ronan Quinlan



## **1.0 Introduction**

This miniaturized ceramic GPS patch antenna is based on smart *XtremeGain*<sup>™</sup> technology. It is mounted via pin and double-sided adhesive and has been selected as optimal solution for the customer device environment.

# 2.0 Key Antenna Performance Indicators

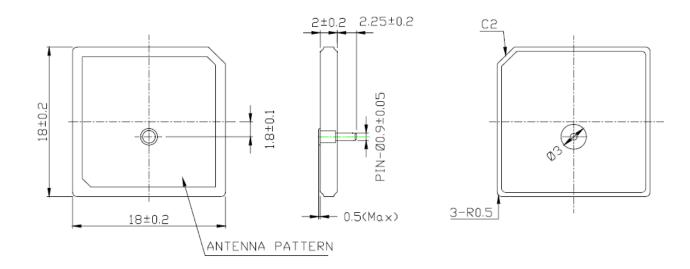
Original rater opecification tested on somming round plane						
No	Parameter	Specification				
1	Center Frequency	1575MHz +/- 3MHz				
2	Impedance	50Ω				
3	Bandwidth	5 MHz min Return Loss <-10dB				
4	VSWR	1.5 max				
5	Gain toward Zenith	-0.5 dBic typ.				
6	Gain at 10°Elevation		Center Frequency			
7	Axial Ratio	3dB Max.				
8	Polarization	<b>Right Hand Circular Polarization</b>				
	Frequency Temperature					
9	$Coefficient~(\tau f)$	0 ± 20ppm/°C				
10	Operating Temperature	-40ºC to +85ºC				

#### **Original Patch Specification tested on 50mm<sup>2</sup> ground plane**

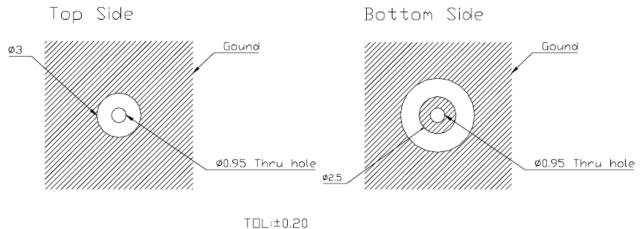


# 3.0 Mechanical Specifications

### 3.1 Shape and Dimension



### 3.2 Layout



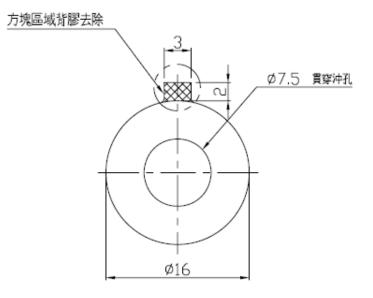
UNIT:mm

the antenna solutions provider

**Specification** 

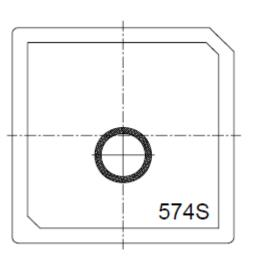


### 3.3 Tape Dimension

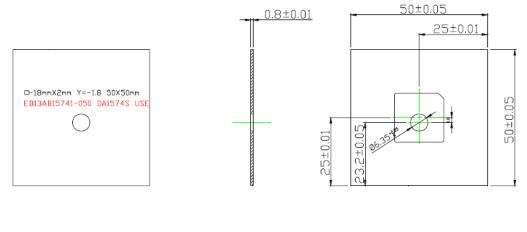


#### 備註:<u>1.NITTO:NO.5015</u> <u>2.Double-coated adhesive tape for industrial use</u> <u>3.Thickness:0.12mm</u>

3.4 Mark



### 3.5 Test Jig and Dimension



<u>Bottom-side</u>

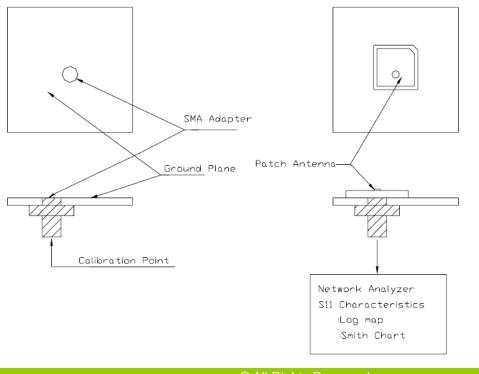
<u>TOP-SIDE</u>

taoglas

### **3.6 Test Fixture Antenna Setup and Measurements**

Test Fixture

Antenna Setup & Measurements

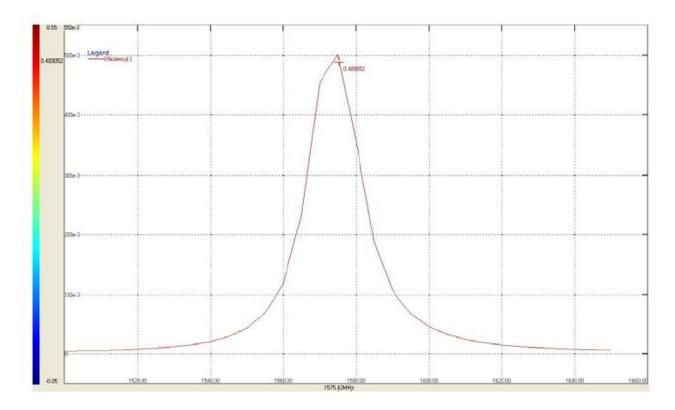


© All Rights Reserved Taoglas Limited, Unit 7 Peare Campus, Moyne Business Park, Old Dublin Road, Enniscorthy, Co. Wexford, Ireland



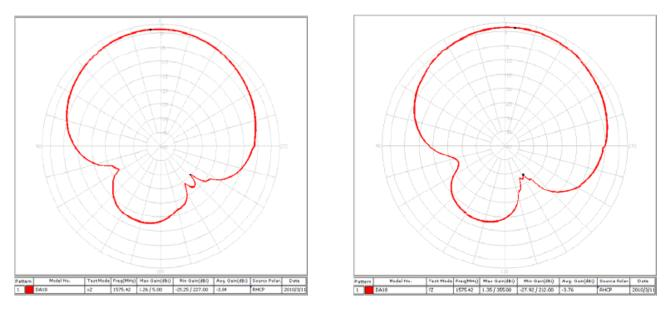
# 4.0 Performance testing and results

# 4.1 Efficiency



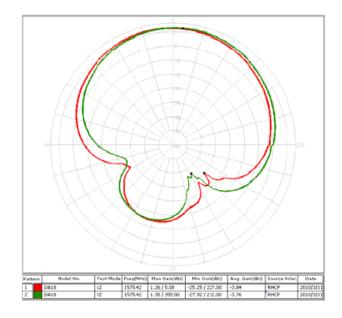


# 4.2 Antenna Gain

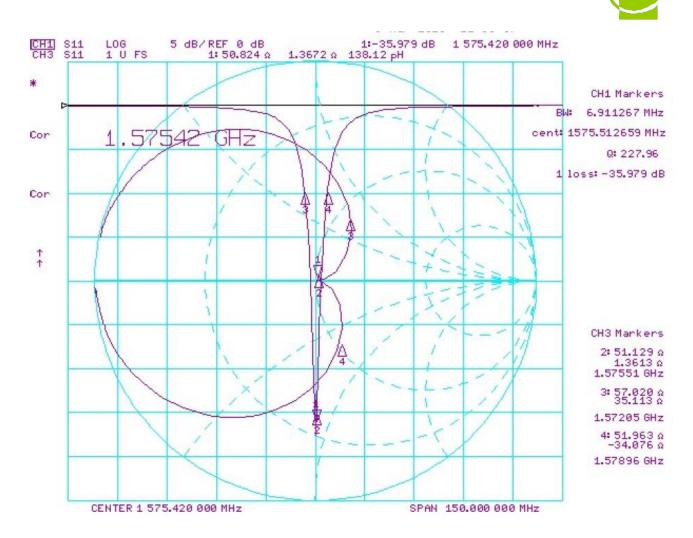


**XZ-Plane** 

YZ-Plane



**XY-Plane** 



taoglas

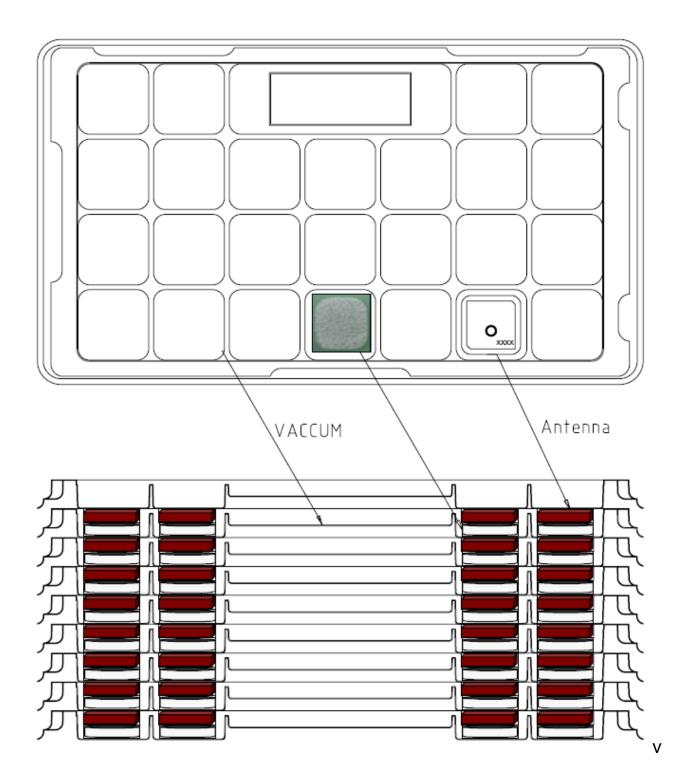
### 4.1 Precautions for Use

- Antenna pattern use a silver electrode.
- Please don't use the corrosion gas (sulfur gas, chlorine gas) in the atmosphere.
- · Please don't direct solder onto the silver electrode of Antenna pattern.



# 5.0 Packaging

Pieces per Inner Carton: 200



© All Rights Reserved Taoglas Limited, Unit 7 Peare Campus, Moyne Business Park, Old Dublin Road, Enniscorthy, Co. Wexford, Ireland



Packing

